OFFENDERS IN NEW JERSEY CORRECTIONAL INSTITUTIONS ON JANUARY 2, 2013, BY AGE

The age of the offender is the chronological age as of January 2, 2013.

OFFENDERS IN CORRECTIONAL INSTITUTIONS BY AGE

Age	Total		Male Offenders in Other Facilities		Youth C	omplex	AD	тс	Edna I	Mahan	Halfway I County St. Fra	Jails,
	#	%	#	%	#	%	#	%	#	%	#	%
TOTAL OFFENDERS	23,123	100%	15,039	100%	3,873	100%	611	100%	783	100%	2,817	100%
< 17 Years	2	0%	0	0%	2	0%	0	0%	0	0%	0	0%
17 Years	5	0%	0	0%	4	0%	0	0%	1	0%	0	0%
18-20 Years	575	2%	54	0%	451	12%	7	1%	10	1%	53	2%
21-22 Years	1,361	6%	244	2%	923	24%	16	3%	37	5%	141	5%
23-24 Years	1,689	7%	459	3%	979	25%	15	2%	52	7%	184	7%
25-27 Years	2,549	11%	1,078	7%	1,041	27%	29	5%	95	12%	306	11%
28-30 Years	2,466	11%	1,604	11%	426	11%	31	5%	83	11%	322	11%
31-33 Years	2,428	11%	1,964	13%	31	1%	24	4%	81	10%	328	12%
34-36 Years	2,088	9%	1,675	11%	5	0%	54	9%	69	9%	285	10%
37-39 Years	1,811	8%	1,464	10%	1	0%	42	7%	54	7%	250	9%
40-44 Years	2,741	12%	2,211	15%	8	0%	71	12%	102	13%	349	12%
45-49 Years	2,221	10%	1,758	12%	1	0%	92	15%	84	11%	286	10%
50-54 Years	1,552	7%	1,267	8%	1	0%	78	13%	63	8%	143	5%
55-59 Years	799	3%	664	4%	0	0%	47	8%	28	4%	60	2%
60-64 Years	405	2%	329	2%	0	0%	48	8%	11	1%	17	1%
65+ Years	344	1%	268	2%	0	0%	57	9%	13	2%	6	0%
Not Coded	87	0%	0	0%	0	0%	0	0%	0	0%	87	3%

- The median age for adult inmates is 34 years.
- Two percent (2%) of all adult offenders are 20 years of age or younger.
- Thirty-five percent (35%) of all adult offenders are between the ages of 21-30.
- Twenty-eight percent (28%) of all adult offenders are 31 to 39 years of age.
- Thirty-five percent (35%) of all adult offenders are 40 years of age and older.

Prison Complex Offenders By Age

Institution	Total	< 17 Years	17 Years	18-20 Years	21-22 Years	23-24 Years	25-27 Years	28-30 Years	31-33 Years	34-36 Years	37-39 Years	40-44 Years	45-49 Years	50-54 Years	55-59 Years	60-64 Years	65+ Years	Not Coded
Bayside	1,162	0	0	1	21	47	113	165	192	145	120	156	97	59	29	13	4	0
Main	100%	0%	0%	0%	2%	4%	10%	14%	17%	12%	10%	13%	8%	5%	2%	1%	0%	0%
Bayside	684	0	0	1	3	12	36	74	68	85	72	124	105	70	24	8	2	0
Farm	100%	0%	0%	0%	0%	2%	5%	11%	10%	12%	11%	18%	15%	10%	4%	1%	0%	0%
Bayside	345	0	0	0	4	5	20	39	38	40	49	62	45	30	10	3	0	0
Ancora	100%	0%	0%	0%	1%	1%	6%	11%	11%	12%	14%	18%	13%	9%	3%	1%	0%	0%
Bayside Total	2,191	0	0	2	28	64	169	278	298	270	241	342	247	159	63	24	6	0
,	100%	0%	0%	0%	1%	3%	8%	13%	14%	12%	11%	16%	11%	7%		1%		ł.
CRAF	282	0	0	0	0	3	11	38	33	27	27	54	42	31	14	2	0	0
Jones Farm	100%	0%	0%	0%	0%	1%	4%	13%	12%	10%	10%	19%	15%	11%	5%	1%		1
CRAF	642	0	0	31	34	37	71	84	85	55	49	67	59	50	13	3	4	0
Reception	100%	0%	0%	5%	5%	6%	11%	13%	13%	9%	8%	10%	9%	8%	2%	0%	1%	0%
CRAF Total	924	0	0	31	34	40	82	122	118	82	76	121	101	81	27	5	4	0
	100%	0%	0%	3%	4%	4%	9%	13%	13%	9%	8%	13%	11%	9%	3%	1%	0%	0%
East Jersey	1,378	0	0	0	9	21	64	120	156	141	148	205	179	151	90	51	43	0
Main	100%	0%	0%	0%	1%	2%	5%	9%	11%	10%	11%	15%	13%	11%	7%	4%		
East Jersey	113	0	0	0	0	2	2	8	25	12	12	21	14	12	1	3	1	0
Camp	100%	0%	0%	0%	0%	2%	2%	7%	22%	11%	11%	19%	12%	11%	1%	3%		0%
East Jersey	1,491	0	0	0	9	23	66	128	181	153	160	226	193	163	91	54	44	0
Total	1,491	0%	0%	0%	1%	2%	4%	9%	12%	10%	11%	15%	13%	11%	6%	4%		_

Prison Complex Offenders By Age

Institution	Total	< 17 Years	17 Years	18-20 Years	21-22 Years	23-24 Years	25-27 Years	28-30 Years	31-33 Years	34-36 Years	37-39 Years	40-44 Years	45-49 Years	50-54 Years	55-59 Years	60-64 Years	65+ Years	Not Coded
Midstate	685	0	0	0	3	3	14	45	84	83	73	128	101	82	43	16	10	0
	100%	0%	0%	0%	0%	0%	2%	7%	12%	12%	11%	19%	15%	12%	6%	2%	1%	0%
NJ State Prison	1,860	0	0	1	29	71	145	154	179	175	186	293		163	95	65	61	0
	100%	0%	0%	0%	2%	4%	8%	8%	10%	9%	10%	16%	13%	9%	5%	3%	3%	0%
Northern	1,886	0	0	5	31	60	135	172	251	196	178	281	230	169	88	48	42	0
Main	100%	0%	0%	0%	2%	3%	7%	9%	13%	10%	9%	15%				3%		
Northern	536	0	0	6	30	38	65	76	77	61	51	52	37	30	8	4	1	0
Ad Seg Male	100%	0%	0%	1%	6%	7%	12%	14%	14%	11%	10%	10%	7%	6%	1%	1%	0%	0%
Northern Total	2,422	0	0	11	61	98	200	248	328	257	229	333	267	199	96	52	43	0
	100%	0%	0%	0%	3%	4%	8%	10%	14%	11%	9%	14%	11%	8%	4%	2%	2%	0%
Southern	2,042	0	0	0	19	46	149	245	383	265	204	300	215	128	56	21	11	0
	100%	0%	0%	0%	1%	2%	7%	12%	19%	13%		15%	İ			1%	ł	_
South Woods	3,424	0	0	9	61	114	253	384	393		295	468		292	193	92		
	100%	0%	0%	0%	2%	3%	7%	11%	11%	11%	9%	14%	11%	9%	6%	3%	3%	0%
Subtotal	15,039	0	0	54	244	459	1,078	1,604	1,964	1,675	1,464	2,211	1,758	1,267	664	329	268	0
Male Offenders in Other Facilities	100%	0%	0%	0%	2%	3%	7%	11%	13%	11%	10%	15%	12%	8%	4%	2%	2%	0%

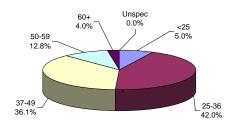
Prison Complex Offenders By Age

Institution	Total	< 17 Years	17 Years	18-20 Years	21-22 Years	23-24 Years	25-27 Years	28-30 Years	31-33 Years	34-36 Years	37-39 Years	40-44 Years	45-49 Years	50-54 Years	55-59 Years	60-64 Years	65+ Years	Not Coded
ADTC	611	0	0	7	16	15	29	31	24	54	42	71	92	78	47	48	57	0
	100%	0%	0%	1%	3%	2%	5%	5%	4%	9%	7%	12%	15%	13%	8%	8%	9%	0%
Subtotal	15,650	0	0	61	260	474	1,107	1,635	1,988	1,729	1,506	2,282	1,850	1,345	711	377	325	0
	100%	0%	0%	0%	2%	3%	7%	10%	13%	11%	10%	15%	12%	9%	5%	2%	2%	0%
Mahan - Female	783	0	1	10	37	52	95	83	81	69	54	102	84	63	28	11	13	0
Prison	100%	0%	0%	1%	5%	7%	12%	11%	10%	9%	7%	13%	11%	8%	4%	1%	2%	0%
Total Prison	16,433	0	1	71	297	526	1,202	1,718	2,069	1,798	1,560	2,384	1,934	1,408	739	388	338	0
Complex	100%	0%	0%	0%	2%	3%	7%	10%	13%	11%	9%	15%	12%	9%	4%	2%	2%	0%

ADTC

Unspec 0.0% <25 17.2% 6.2% 25-36 20.5% 25-36 22.6%

MALE OFFENDERS IN OTHER FACILITIES



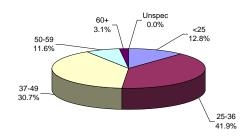
The median age at ADTC is 45 years.

Thirty-eight percent (38%) of the ADTC offenders are 50 years of age or older. This may be compared with 16.8% of Male Offenders in Other Facilities and 14.7% of female (Edna Mahan) offenders.

The median age for Male Offenders in Other Facilities is 37 years.

Forty-two percent (42%) of Male Offenders in Other Facilities are age 25 to 36 (ADTC excluded).

FEMALE OFFENDERS



The median age for female inmates (Edna Mahan) is 35 years.

Forty-two percent (42%) of the women at Edna Mahan are age 25 to 36.

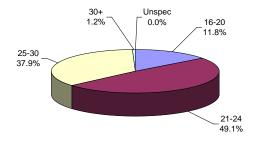
Youth Complex Offenders By Age

Institution	Total	< 17 Years	17 Years	18-20 Years	21-22 Years	23-24 Years	25-27 Years	28-30 Years	31-33 Years	34-36 Years	37-39 Years	40-44 Years	45-49 Years	50-54 Years	55-59 Years	60-64 Years	65+ Years	Not Coded
Garden State	1,786	1	4	189	395	463	505	203	17	1	0	6	1	1	0	0	0	0
	100%	0%	0%	11%	22%	26%	28%	11%	1%	0%	0%	0%	0%	0%	0%	0%	0%	0%
Mountainview	1,043	0	0	159	290	246	233	106	4	3	1	1	0	0	0	0	0	0
	100%	0%		15%	28%	24%			0%	0%		0%		0%	0%	0%	0%	0%
Wagner	594	0	0	58	143	155	166	66	6	0	0	0	0	0	0	0	0	0
Main	100%	0%		10%	24%	26%			1%	0%		_		0%	0%	0%	0%	0%
Wagner	289	1	0	39	72	78	77	21	0	1	0	0	0	0	0	0	0	0
Ad Seg	100%	0%	0%	13%	25%	27%	27%	7%	0%	0%	0%	0%	0%	0%	0%	0%	0%	0%
Wagner	161	0	0	6	23	37	60	30	4	0	0	1	0	0	0	0	0	0
Minimum Units	100%	0%	0%	4%	14%	23%	37%	19%	2%	0%	0%	1%	0%	0%	0%	0%	0%	0%
Wagner	1,044	1	0	103	238	270	303	117	10	1	0	1	0	0	0	0	0	0
Total	100%	0%	0%	10%	23%	26%	29%	11%	1%	0%	0%	0%	0%	0%	0%	0%	0%	0%
Total Youth Complex	3,873	2	4	451	923	979	1,041	426	31	5	1	8	1	1	0	0	0	0
	100%		0%	12%	24%		•		1%			0%	0%	0%	0%	0%	0%	0%

Offenders In Halfway Houses, County Jails, and St. Francis By Age

Institution	Total	< 17 Years	17 Years	18-20 Years	21-22 Years	23-24 Years	25-27 Years	28-30 Years	31-33 Years	34-36 Years	37-39 Years	40-44 Years	45-49 Years	50-54 Years	55-59 Years	60-64 Years	65+ Years	Not Coded
Central Medical Unit	9	0	0	1	0	0	1	0	0	1	0	0	3	0	2	1	0	0
	100%	0%	0%	11%	0%	0%	11%	0%	0%	11%	0%	0%	33%	0%	22%	11%	0%	0%
County Jail	109	0	0	3	1	2	1	3	4	2	1	3	0	0	2	0	0	87
	100%	0%	0%	3%	1%	2%	1%	3%	4%	2%	1%	3%	0%	0%	2%	0%	0%	80%
Halfway House	2,699	0	0	49	140	182	304	319	324	282	249	346	283	143	56	16	6	0
	100%	0%	0%	2%	5%	7%	11%	12%	12%	10%	9%	13%	10%	5%	2%	1%	0%	0%
Total Halfway Houses, County Jails,	2,817	0	0	53	141	184	306	322	328	285	250	349	286	143	60	17	6	87
St. Francis	100%	0%	0%	2%	5%	7%	11%	11%	12%	10%	9%	12%	10%	5%	2%	1%	0%	3%

YOUTH COMPLEX

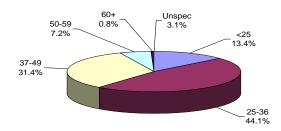


The median age for the youth complex is 24 years.

Eighty-seven percent (87%) of all youth complex inmates are between the ages of 21 and 30.

Sixty-one percent (61%) are less than 25 years of age.

HALFWAY HOUSES, COUNTY JAILS, ST. FRANCIS



The median age for offenders in Halfway Houses, County Jails, and St. Francis is 34 years.

The median age for offenders housed in county jails is 31.5 years; while offenders in halfway houses have a median age of 34 years.